# The Biennial Transparency Report Guidance and Roadmap Tool

A short introduction

Supported by:



IKI INTERNATIONAL CLIMATE INITIATIVE





## **Biennial Transparency Report Guidance and Roadmap Tool**

- A collaborative effort of FAO and PATPA
- Based on experiences on MRV and transparency-related projects
- Support countries in planning the preparation of their first biennial transparency report















### Why was the tool created?

- Get an orientation of the time required for the BTR implementation.
- Support the design and set-up of the transparency system underpinning the BTR process
- Ensure a smooth transition from reporting of BUR to BTR









Supported by:



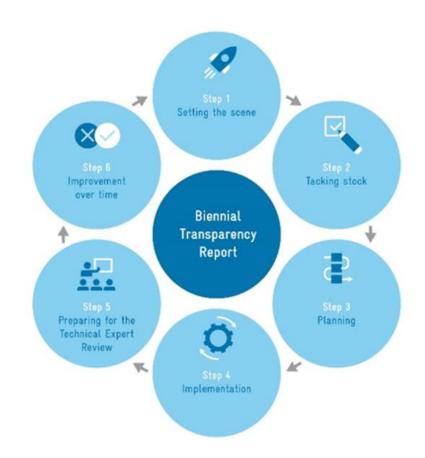






#### How does the tool work?

- 1. Six main steps
- Guidance and recommendations to improve the quality of the process over time
- Questions posed to check national circumstances and reporting capacity
- 4. Elaboration of a country-driven roadmap (time based on assumptions)







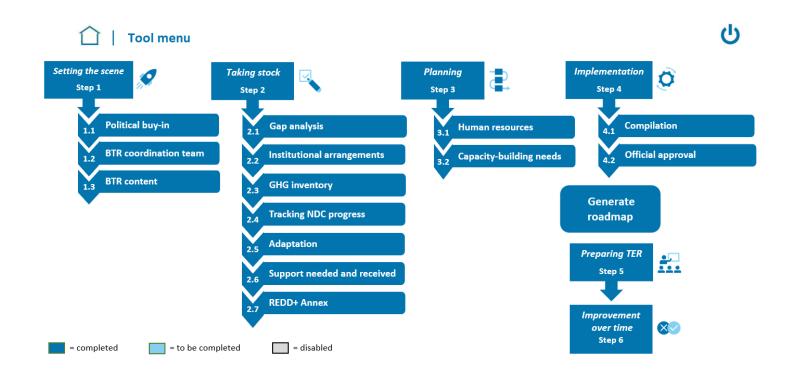








#### The tool menu







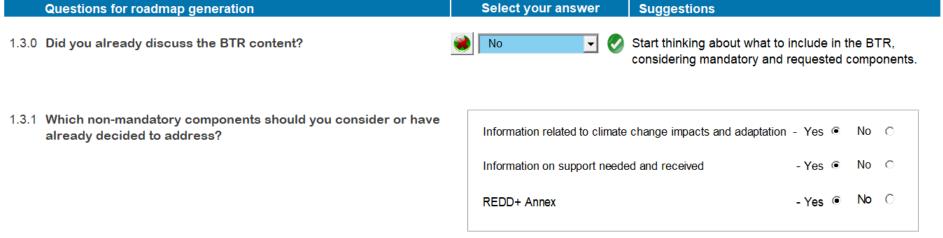








### **Example**



More guidance on this substep









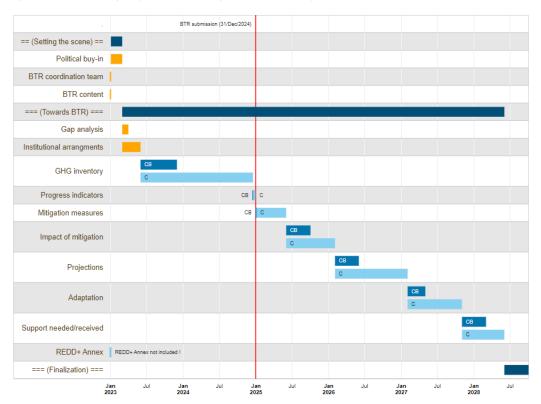
## **Worst case** scenario

## No parallel processes, no flexibility

Print this page

#### The Biennial Transparency Report Guidance and Roadmap Tool.

Please note that these times are only indicative and based on your specific replies to the previous sections. If your result suggests that you would not be meeting the deadline for the first BTR (31.12.2024), do not get discouraged! Consider focusing only on the mandatory elements at first to be able to present at least those in your first -timely- submission and plan for improvements over time that will allow you to report on additional elements in your next BTR. Please refer to step 6 for further information on this.



Total time CB = Capacity-building time C = Compilation/Implementation time

Supported by:









Print this page

#### The Biennial Transparency Report Guidance and Roadmap Tool

Please note that these times are only indicative and based on your specific replies to the previous sections. If your result suggests that you would not be meeting the deadline for the first BTR (31.12.2024), do not get discouraged! Consider focusing only on the mandatory elements at first to be able to present at least those in your first -timely- submission and plan for improvements over time that will allow you to report on additional elements in your next BTR. Please refer to step 6 for further information on this.

#### BTR submission (31/Dec/2024) == (Setting the scene) == Political buy-in BTR coordination team BTR content === (Towards BTR) === Gap analysis Institutional arrangments GHG inventory СВ Progress indicators Mitigation measures CB C Impact of mitigation Projections Adaptation Support needed/received REDD+ Annex REDD+ Annex not included! === (Finalization) ===

With parallel processes No flexibility

Total time CB = Capacity-building time C = Compilation/Implementation time



Supported by:









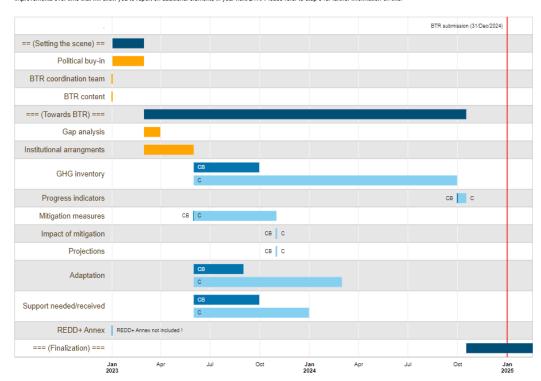
Print this page

#### **Best case** scenario

with flexibility and parallel processes

#### The Biennial Transparency Report Guidance and Roadmap Tool.

Please note that these times are only indicative and based on your specific replies to the previous sections. If your result suggests that you would not be meeting the deadline for the first B13.112.2024), do not get discouraged! Consider focusing only on the mandatory elements at first to be abite to present at least those in your first -timely- submission and plan for improvements over time that vitil allow you to report on additional elements in your next BTR. Please refer to step 6 for further information on this



Total time CB = Capacity-building time C = Compilation/Implementation time



Supported by:

Federal Ministry for Economic Affairs Federal Foreign Office and Climate Action







## Thank you

Supported by:



Federal Foreign Office





