Status of developing further guidance on features of the NDC

From MRV to an enhanced transparency framework to support NDC implementation

1st September 2016

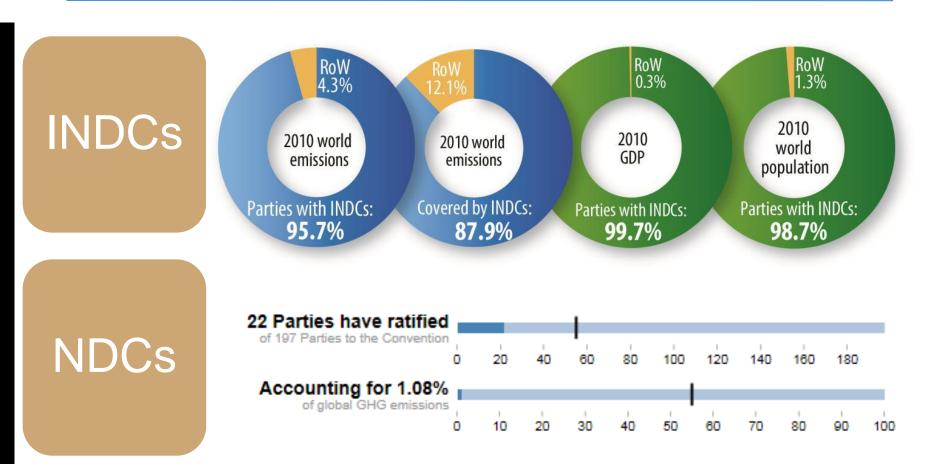


Presentation outline



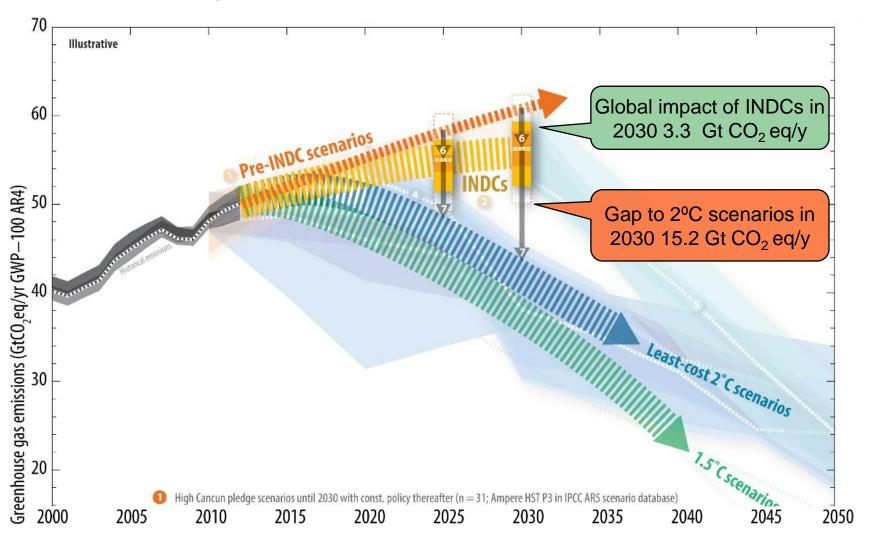


Overview: almost global coverage by INDCs and increasing submissions of NDCs





Overview: NDCs are expected to deliver sizeable emission reductions, yet not sufficient for 2°C or 1.5°C scenarios





Overview: NDCs and the promising trends they set

Increasing participation in and scope of climate action

National in scope and quantified

Enhancing institutional and political processes

- Some backed by law
- High public acceptance and support

Increasing interest in international cooperation

- Markets
- Finance, technology and capacity building assistance

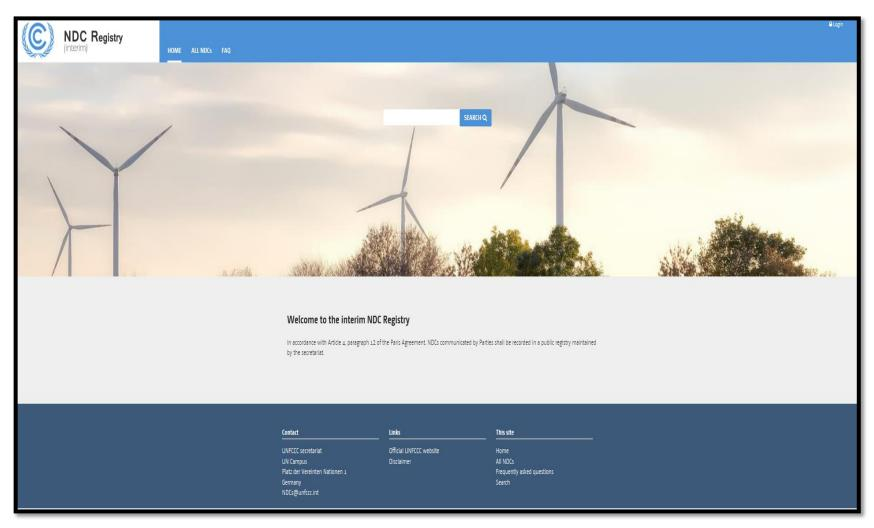
Increasing ambition and commitment to 2°C goal

Balance national circumstances with science

Challenge: how to make NDCs as a main implementation mechanism adequate to the objectives of the Paris Agreement



Overview: interim NDC registry is live



Launched on 2 May 2016,

Accessible at: http://www4.unfccc.int/ndcregistry/Pages/Home.aspx



NDCs in Paris Agreement: process

First NDCs

- Due by the date of submission of the instrument of ratification
- INDCs should be considered as the first NDCs
- Parties shall account for NDCs and may apply relevant guidance
- NDCs to be recorded in a public registry at UNFCCC

Second NDCs

- Due in 2020 together with the long-term LEDS
- · Should apply guidance on accounting
- To be informed by the 2018 facilitative dialogue

Subsequent NDCs

- Due in 2025 and every five years thereafter
- In addition to guidance on accounting, common timeframes likely to apply (e.g. same starting and end year for all)
- To be informed by the relevant stock-take



NDCs in Marrakesh: negotiations

APA: NDC features, information in NDCs and accounting for NDCs

SBI: modalities and procedures for the NDC registry

COP: likely decisions regarding Paris Agreement and its implementation



NDCs in Marrakesh: high level events to strengthen the momentum towards ambitious climate action

Facilitative dialogue on enhancing ambition and support

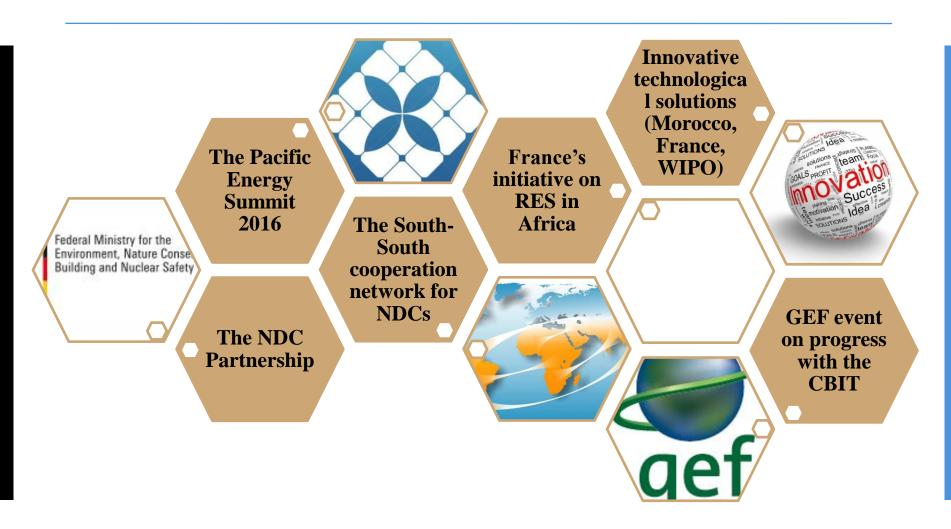
High-level ministerial dialogue on climate finance

High-level event on enhancing climate action

Opportunity to take stock of global efforts on climate action and support and to strengthen the political momentum towards the entry into force and implementation of the Paris Agreement

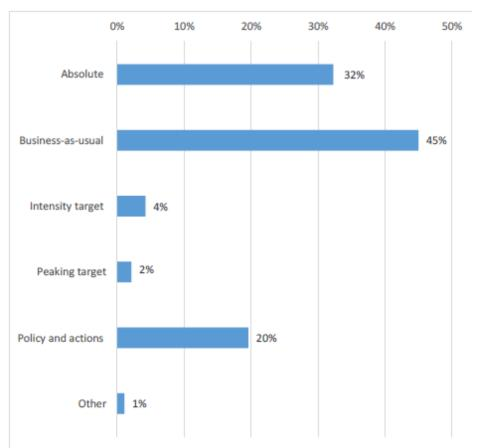


NDCs in Marrakesh: "showcasing" action and support





NDCs: enhancing transparency – understanding targets



Types of mitigation target communicated in INDCs

FCCC/CP/2016/2

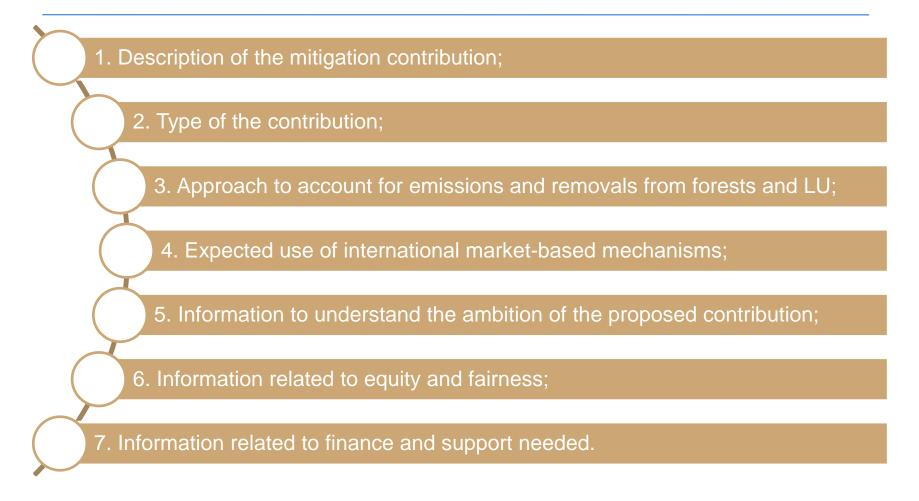
More than 5 different types of targets are communicated in INDCs.

Uncertainties about the targets and effects of mitigation actions could be reduced through harmonizing the data and methods used:

- · time frames;
- reference years;
- sectors and gases covered;
- the methodologies used for estimating and projecting GHG emissions



NDCs: enhancing transparency – example of the content



Based on Parties submissions in the lead-up to Paris and the "Up-Front Information for emission reduction contributions in the 2015 Agreement under the UNFCCC", Oko Institute, 2014



NDCs: enhancing transparency – example of a template

Goal Description

Goal type1

Goal level (expressed as a percentage or million metric tons CO,e [MtCO,e])

Base year/period, if relevant

Base year/period emissions (within goal boundary)

Base year/period emissions intensity, if relevant

Single-year goal or multi-year goal²

Target year/period

Expected target year/period emissions level if the goal is achieved

Expected target year/period emissions intensity if the goal is achieved, if relevant

For intensity goals: unit of output (e.g., GDP); base year value for unit of output, and data sources used

Inventory methodology, including global warming potential (GWP) values (e.g., AR4)

Sectors and subsectors covered/excluded, including definitions

Greenhouse gases (GHGs) covered by the goal

Geographic coverage

Percentage of Party's emissions covered by goal boundary

Additional Information

Justification as to why this contribution is equitable and the indicators used

Justification as to why this contribution is ambitious²

WRI, 2014



Thank you

contacts: ksimeonova@unfccc.int

